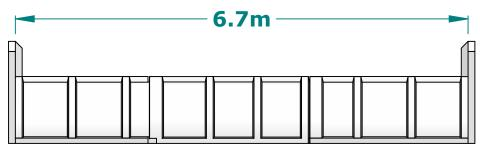
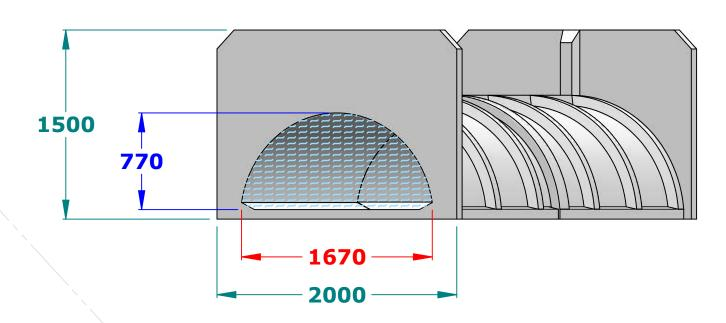


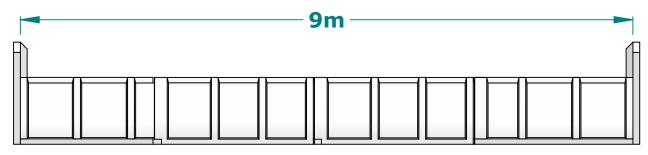
- 1 Maxiflow 1800 Male Headwall
- 1 Maxiflow 1800 Female Headwall



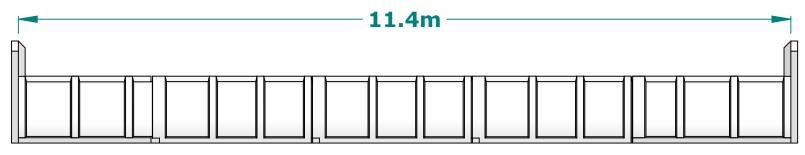
- 1 Maxiflow 1800 Male Headwall
- 1 Maxiflow 1800 Centre Female Male
- 1 Maxiflow 1800 Female Headwall



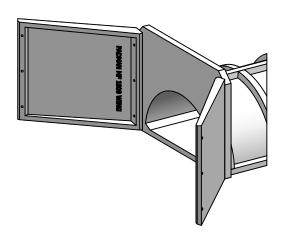
Maxiflow 1800 - 2 Piece Crossing General arrangement



- 1 Maxiflow 1800 Male Headwall
- 2 Maxiflow 1800 Centre Female Male
- 1 Maxiflow 1800 Female Headwall



- 1 Maxiflow 1800 Male Headwall
- 3 Maxiflow 1800 Centre Female Male
- 1 Maxiflow 1800 Female Headwall



- Erosion control wings are available and recommended in all applications.
- Longer crossings are available on request.

Maxiflow 1800 - Crossings

© Padman Stops. This document is and shall remain the property of Padman Stops. Unauthorised use of this document in any form is prohibited. Patents may apply.

All dimensions in millimetres unless otherwise stated.

info@padmanstops.com.au tel. 03 5874 5282

